



2018 IEEE International Conference on Acoustics, Speech and Signal Processing

A Generative Adversarial Network Based Framework For Unsupervised Visual Surface Inspection

Wei Zhai

Jiang Zhu

Yang Cao

Zengfu Wang

Department of Automation, University of Sience and Technology of China

Research Status



- 1. structural-based method
- 2. statistical-based method
- 3. filter-based method

Challenges



- 1. Develop a unified framework for various surfaces. Different workpieces have various surfaces.
- 2. How to extract effective features to describe normal surface texture.
- 3. Existing surface inspection datasets are not sufficient to support and evaluate deep learning based research

Architecture and Contribution



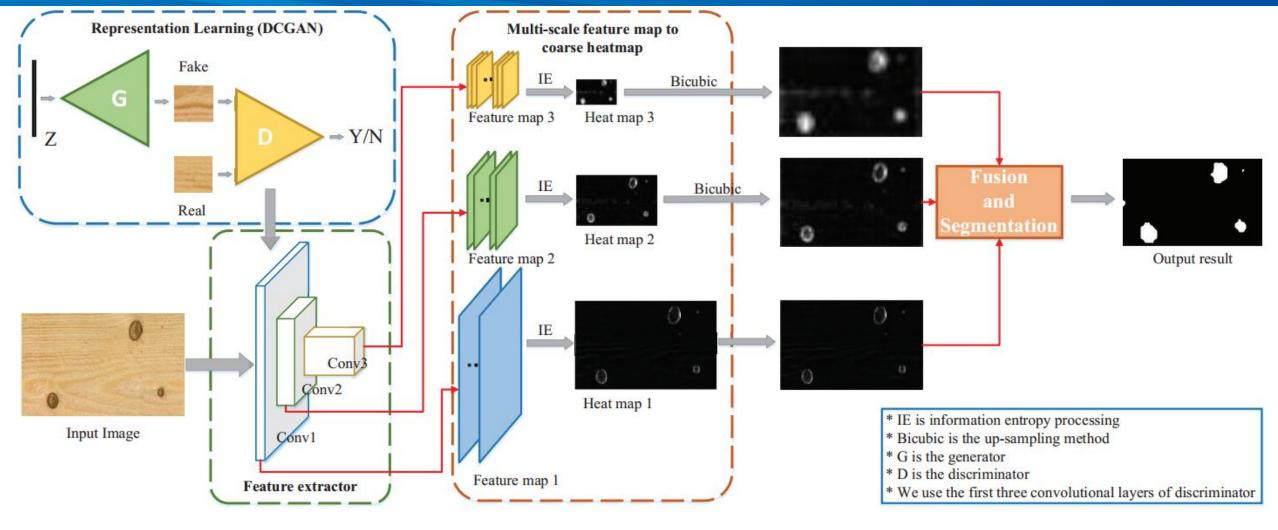


Fig. 1. The overall architecture of our proposed method for visual surface inspection.

DCGAN for feature representation learning






Fig. 2. (a) Real images. (b) Fake images generated by GAN.

$$\begin{split} \min_{G} \max_{D} V(G, D) &= \\ \mathbb{E}_{\mathbf{x} \sim p_{data}(\mathbf{x})}[log(D(\mathbf{x}))] + \mathbb{E}_{\mathbf{z} \sim p_{z}(\mathbf{z})}[log(1 - D(G(\mathbf{z})))]. \end{split}$$

Generation of inspection map with GAN's discriminator






Fig.3. (a)Input image. (b)Feature maps of conv_2 in discriminator. (c)Inspection map calculated by information entropy

Generation of inspection map with GAN's discriminator



$$f_{(x,y)} = [F(x,y,1), F(x,y,2)...F(x,y,m_k)]^T$$
.

$$H_{(x,y)} = \sum_{m_k}^{i} f_{(x,y)}^i * log f_{(x,y)}^i.$$

Multi-scale fusion and abnormal segmentation



Fusion function:

$$R = \alpha H_1 + \beta H_2 + \gamma H_3.$$

Multi-scale fusion and abnormal segmentation



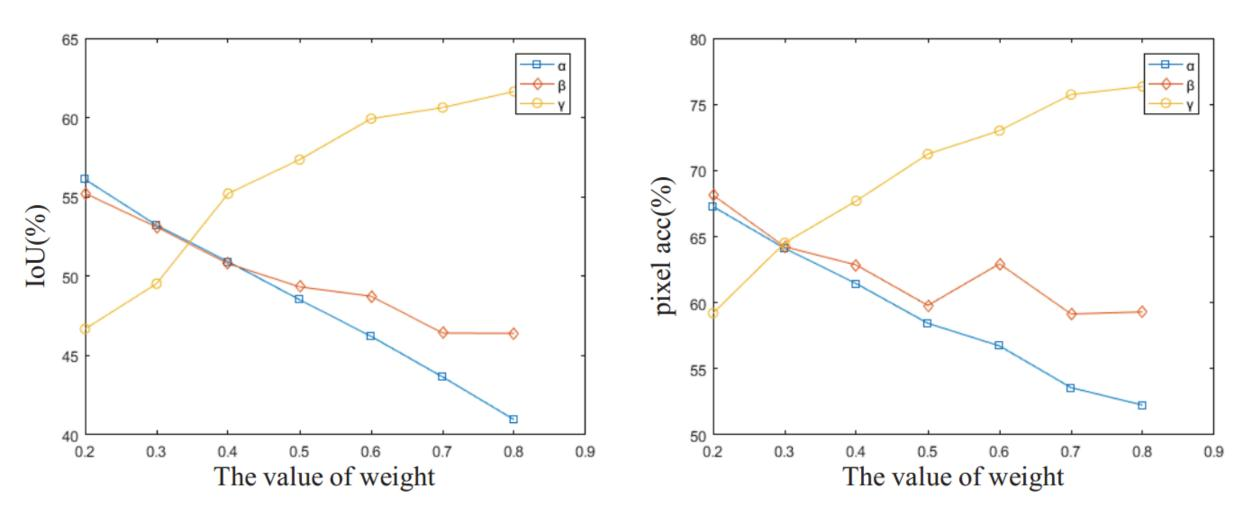


Fig. 4. The influence of changing weight values α , β and γ .

Experiment



Compare method:

- (1). Texture segmentation method (ICPR 2010)
- (2). Object proposals method (ICCV 2013)
- (3). Automated surface inspection method (TCYB 2017)

Experiment dataset:

- (1). Wood Defect Database (WOOD)
- (2). Road Crack Database (CRACK)

Evaluation indexes:

- (1).Intersection over union (IoU)
- (2). Pixel accuracy (pixel acc)

Experiment



Table 1. Quantitative comparisons. (IoU(%) / pixel acc(%))

| | ICPR 2010 [17] | ICCV 2013 [18] | TCYB 2017 [6] | Ours |
|-------|----------------|----------------|---------------|---------------|
| WOOD | 25.02 / 41.51 | 33.89 / 47.80 | 57.16 / 70.20 | 63.90 / 79.85 |
| CRACK | 29.97 / 42.33 | 18.48 / 31.10 | 29.36 / 43.05 | 42.19 / 58.82 |

Experiment



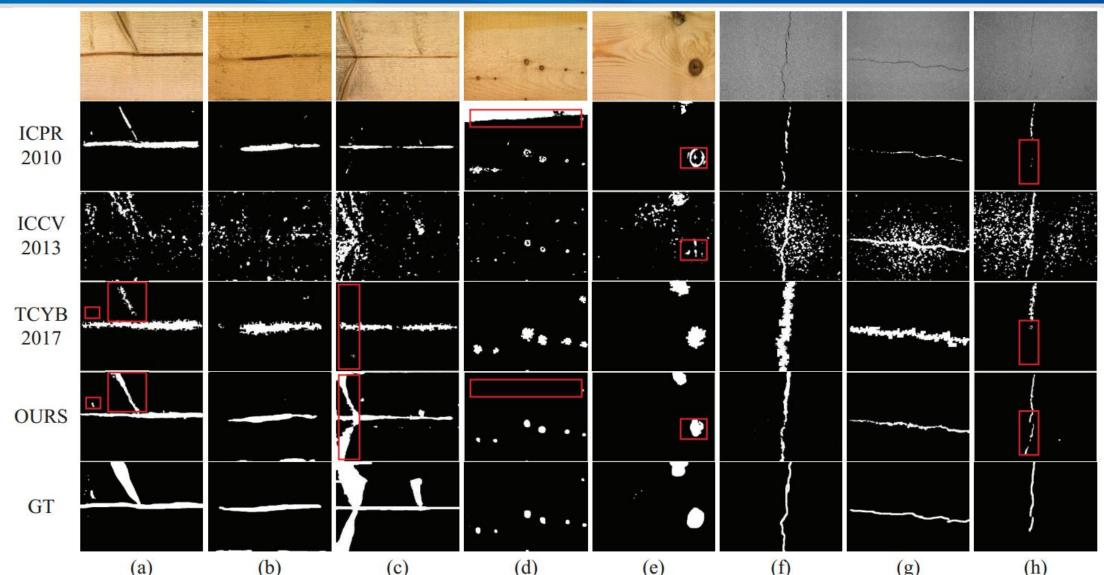


Fig.5. The comparisons of visual surface inspection results with different methods.



Thank you!