



Introduction

- Multimedia systems have become an integral part of human activity, including entertainment, education, security, and medicine. Humans indeed rely upon visual media to communicate, and it is thus critical to understand how observers experience visual media.
- Eye-tracking, the process of measuring where people look, has been widely used to reveal multimedia experience. Saliency maps, which represent stimulus-driven, bottom-up visual attention, are obtained from the recorded fixations and indicate conspicuousness of scene locations [1].
- The eye-tracking technology can be used in the commercial sector to provide evidence of human behaviours. For instance, video advertisers need to make sure that potential consumers notice the advertised product while experience the video content (i.e., storytelling).

Eye-tracking experiment

- dataset consists of 40 frames extracted from 40 online video Our advertisements collected on YouTube from diverse content: Animation, Celebrity, Indoor, and Outdoor. Fig. 1 illustrates sample stimuli used.
- The videos provide a wide range of complexity in terms of the spatial **position** of the advertised product (e.g., close of far from the centre).

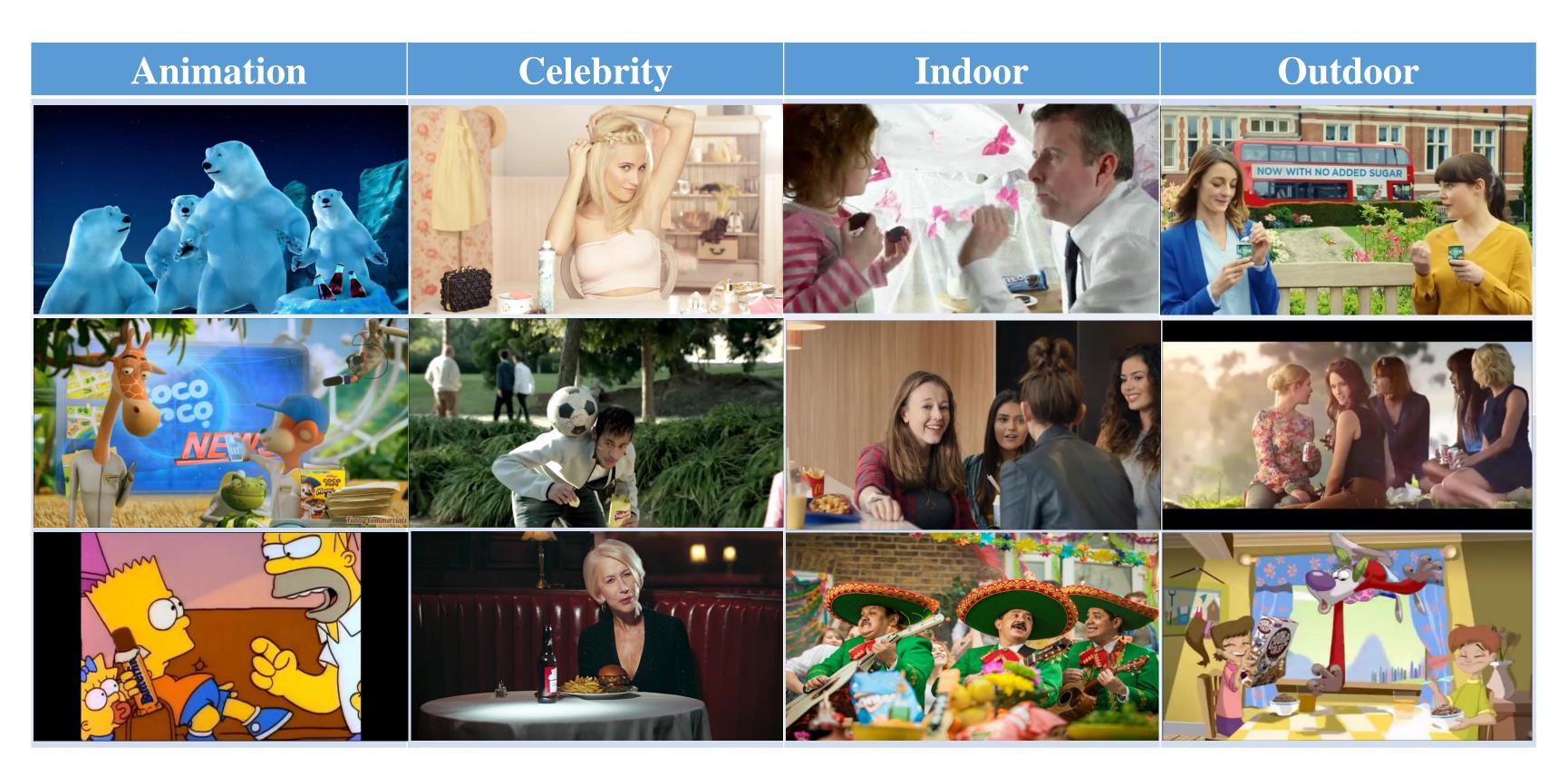


Fig. 1: Illustration of sample stimuli used in our experiment.

An Eye-Tracking Database of Video Advertising Lucie Lévêque¹ and Hantao Liu²

¹Xi'an Jiaotong Liverpool-University, China; ²Cardiff University, United Kingdom

- spatial resolution: 0.1 degree, gaze accuracy: 0.5 degree).
- students and 10 professionals, participated in the experiment.

Experimental results

- the dispersal and duration based algorithm [2].
- target product (e.g., bottle of water).




Fig. 2: Illustration of the saliency maps created for two sample stimuli.

The test stimuli were displayed on a 19-inch LCD monitor with a native resolution of 1080x1920. The eye movements of the observers were recorded using a SMI Red-m advanced eye-tracker (sampling rate: 250 Hz,

The participants were asked to experience the stimuli in a natural way ("view it as you normally would"). Each stimulus was displayed for one second, to simulate the reality that viewers always fast-forward through adverts. 28 participants, including 15 females and 13 males, 18 university

Fixations were directly extracting from the raw eye-tracking data using SMI BeGaze Analysis software package. A fixation was rigorously defined using

Fixations are accumulated over all 28 subjects to render a topographic saliency map for a given stimulus, with each fixation giving rise to a greyscale patch simulating the foveal vision of the human visual system. The activity of the patch is modelled as a Gaussian distribution of which the standard deviation approximates the size of the fovea. Fig. 2 represents the saliency maps created for two sample test stimuli in our dataset. In general, it can be seen that the salient regions correspond to the storytelling (i.e., character). Viewers as well showed a good performance in fixating at the

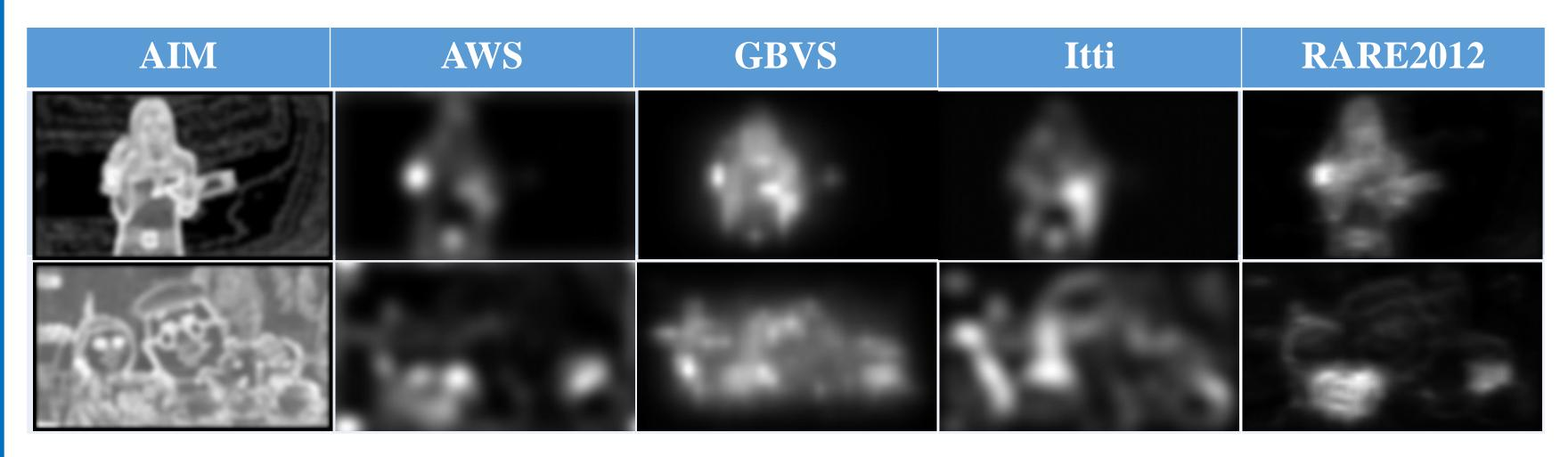


Fig. 3: Illustration of the saliency maps generated by five saliency models for the two stimuli in Fig. 2.

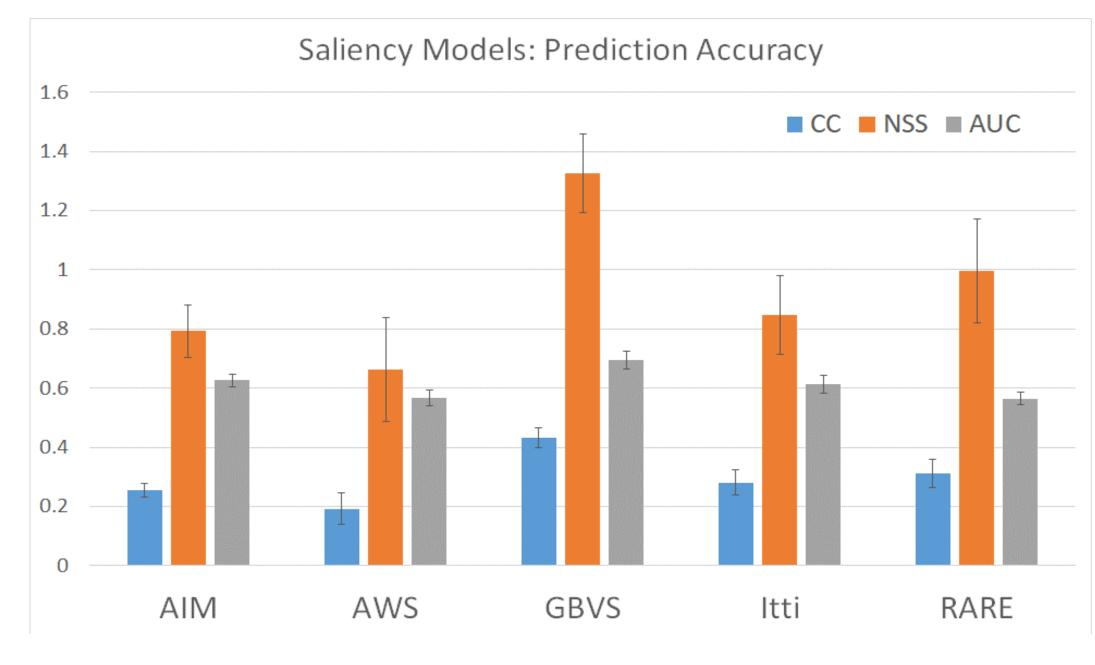


Fig. 4: Illustration of the similarity between human and modelled saliency over the 40 stimuli.

data", IEEE TCSVT, vol. 21, 2011.





Xi'an Jiaotong-Liverpool University 西支払力が消え学

Discussion

Eye-tracking is expensive, cumbersome, and impractical in many circumstances; computational saliency is a more realistic way to use visual attention. Saliency models have been developed for different applications [3].

We carried out an evaluation with five state-of-the-art saliency models: AIM, AWS, GBVS, Itti, and RARE2012. Fig. 3 represents the computational saliency maps generated for two sample test stimuli. It can be noticed that the models fail in matching with the eye-tracking data, which was further studied using three similarity metrics, CC, NSS, and AUC, as in Fig. 4.

Bibliography

[1] H. Liu, and I. Heynderickx, "Visual attention in objective image quality assessment: based on eye-tracking

[2] W. Zhang, and H. Liu. "Toward a reliable collection of eye-tracking data for image quality research: challenges, solutions, and applications", *IEEE TIP*, vol. 26, 2017.

[3] T. Judd, F. Durand, and A. Torralba, "A benchmark of computational models of saliency to predict human fixations", *MIT Technical Report*, 2012.